

# Relationship on the Characteristics of Trawl Net, Otter board, and Trawler of Thailand

Isara Chanrachkij<sup>1</sup> and Tanut Srikum<sup>2</sup>

<sup>1</sup>Training Department of the Southeast Asian Fisheries Development Center <sup>2</sup>Deep-sea Fisheries Exploration Group, Marine Fisheries Research and Development Division, Department of Fisheries, Thailand

> Research and Development Division, Training Department Southeast Asian Fisheries Development Center

June 2020

**TD/RES/139** 

## Content

Content	i
Table Content	ii
Figure Content	ii
Abstract	1
Material and Method	1
Result	2
1. Definition of Trawl	2
2. General information on the otter board trawl net and trawler	2
3. Relationship on the Characteristics of otter trawl net trawler and their accessories	3
Summary	12
Recommendation	13
Acknowledgement	13
Reference	14
Annex	15
Annex 1: Trawl net log sheet	15
Annex 2: Data to calculate the relationship on the characteristics of trawl net, otter board, and trawler	16
Annex 3: Trawl net composition	18
Annex 4: Otter Board	19
Annex 5: Length Overall	19

#### **Figure Content**

#### Figure Page 3 1 Relationship between trawler size (gross tonnage) and engine size (kilowatt) 2 3 Relationship between trawler size (gross tonnage) and trawler length overall (meters) 3 Relationship between trawler size (gross tonnage) and otter board area (square meter) 4 4 4 Relationship between trawler size (gross tonnage) and otter board height (meter) 5 Relationship between trawler size (gross tonnage) and head rope length (meter) 5 6 Relationship between trawler size (gross tonnage) and ground rope length (meter) 5 7 Relationship between trawler size (gross tonnage) and ground rope length (meter) 6 8 Relationship between engine power (kilowatt) and otter board area (square meter) 6 9 7 Relationship between engine power (kilowatt) and otter board height (centimeters) 10 Relationship between engine power (kilowatt) and head rope length (meter) 7 8 11 Relationship between engine power (kilowatt) and ground rope length (meter) 12 8 Relationship between otter board area (square meters) and otter board length (meter) 9 13 Relationship between Otter Board Area (Square Meters) and Head Rope Length (meter) 9 14 Relationship between otter board area (square meters) and ground rope length (meters) 15 Relationship between otter board height (centimeters) and otter board length 10 (centimeters) 10 16 Relationship between otter board height (centimeters) and head rope length (meters) 17 Relationship between otter board height (centimeters) and ground rope length 11 (meters) 18 Relationship between Head rope length (meters) and Ground rope length (meters) 11

### **Table Content**

Table		Page
1	Partial characteristic of otter board trawl net, trawler, and its accessories.	2
2	Summary of the correlation of partial characteristic of otter board trawl net, trawler, and its accessories.	12

#### Relationship on the Characteristics of Trawl Net, Otter board, and Trawler of Thailand

Isara Chanrachkij<sup>1</sup> and Tanut Srikum<sup>2</sup>

<sup>1</sup>Training Department of the Southeast Asian Fisheries Development Center <sup>2</sup>Deep-sea Fisheries Exploration Group, Marine Fisheries Research and Development Division, Department of Fisheries, Thailand

#### Abstract

The study on the Relationship of the Characteristics of Trawl Net, Otter Board, and Trawler of Thailand is carried out by using the data of trawl net, accessories and trawlers from the trawl fishing gear and trawler survey along the coast of the Gulf of Thailand, in the year 2015. Forty-six (46) bottom trawl nets of thirty-seven (37) otter board trawlers were surveyed and collected technical data, *i.e.* length overall (m), trawler size (gross tonnage: GT), engine power (kW), otter board area (m<sup>2</sup>), otter board height (cm) and head rope length (m).

Result of the study reveals that trawler size, engine power, the height of otter board, area of otter board, head rope, and ground rope, shows the correlation among them, between 0.73 - 0.99 at confident level 95% The very high correlation, 0.986, is found in the comparison between the height of otter board and length of otter board. The lowest correlation, 0.727, was found in the comparison between gross tonnage and head rope. The study on the influence of independent variable *i.e.* length overall (m), trawler size (GT), engine power (kW), otter board area (m<sup>2</sup>), otter board height (m), and head rope length (m) to dependent variable shown by R-square value at confidence level 95% Range of R-square value between 21% - 91%. The highest R-square value, 90.94 was found in the comparison between the area of otter board and length of otter board. The lowest R-square value, 21.88 was found in the comparison between engine power and head rope length.

Fisheries manager can apply the study result to control the efficiency of the trawl net. Management measures on trawl gears and trawlers can apply through fishing gear inspection on the trawl parts which can be selected from the study result, such as the area of otter board, engine power, ground rope, etc. According to that trawl net and trawler collected in this survey was less in number compared with the total trawl net of Thailand, further data collection should be continue undertaken to generate a more accurate result to serve better management.

Keywords: characteristic, trawl net, otter board, trawl

#### **Material and Method**

The research method, Rural Rapid Appraisal (RRA) by reviewing secondary data, is applied as a research method of the study. Data used for the investigation of a relationship on the characteristics of trawl net, otter board, and trawler is referred to as the Report on the Survey of Trawl Net of Thailand (in Thai) (TD/RP/193) published by SEAFDEC Training Department (SEAFDEC/TD) in September 2017. Supplementary references are the Fishing Gear and Method of Southeast Asia: I (Thailand) 1<sup>st</sup> and 2<sup>nd</sup> edition published by SEAFDEC/TD in the years 1986 and 2004.

Pearson's correlation coefficient and Regression Analysis is applied to investigate the relationship on the characteristics of trawl net, otter board, and trawler of Thailand.

#### Result

#### 1. Definition of Trawl

The Food and Agriculture Organization of the United Nations (FAO) defines trawl as a cone-shaped net (made from two, four, or more panels) which are towed, by one or two boats, on the bottom or in midwater (pelagic). The cone-shaped body ends in a bag or coded. The horizontal opening of the gear, while it is towed, is maintained by beams, otter boards, or by the distance between the two (2) towing vessels (pair trawling). Floats and weights and/or hydrodynamic devices provide for the vertical opening. Two parallel trawls might be rigged between two otter boards (twin trawls). (http://www.fao.org/fishery/geartype/ access on 1 January 2020). In addition, Bundit (1985) refers to Baranov (1977) defines trawl net is towing distance is more than five (5) times of net length. This report emphasizes on the relationship of characteristics of single trawl net with otter board (called trawl door) and trawler of Thailand.

#### 2. General information on the otter board trawl net and trawler

Refer to the Preliminary Report on the Survey of Trawl Net of Thailand (in Thai) (TD/RP/193), there were 46 trawl net models from 37 trawlers being collected. Trawlers can be classified into four (4) main categories according to the categories of a fishing vessel of Thailand.

The overall result of the survey on the otter board trawl net and trawler has found that the range of float rope was between 9.0-49.5 m. The range of ground rope length was found 10.0-54.0 m. The range of net body length without cod-end was found 11.5 - 120.0 m. The range of trawler length overall was found between 9.0-141.0 m. The range of engine size was found between 47-373 kilowatts (64-500 hp). The range of otter board area was found between 1.0-3.6 m. The range of otter board height was found between 0.6 - 1.2 m. (**Table 1**)

Feature	Size of trawler (gross ton)						
	Total	<10	10 > 20	20 > 60	60 > 150		
Number of Trawler	37	3	13	15	4		
Number of Trawl net	46	5	15	18	8		
Length Overall (m.)	9-25	9 - 11	11 - 16	14 - 24	18 - 25		
Size (Gross ton)	6-141	6 - 7	10 - 19	22 - 50	60 - 141		
Engine (Kilowatt)	47 – 373	47 - 112	67 - 153	84 - 317	183 - 373		
Otter board height (m)	0.6 - 1.2	0.6 - 0.7	0.7 - 0.8	0.8 - 1.2	1.0 - 1.2		
Otter board size (m <sup>2</sup> )	1.0 - 3.6	1.0 - 1.4	1.0 - 1.7	1.5 - 3.6	2.3 - 3.6		
Head rope length (m)	9.0 - 49.5	9.0 - 31.4	17.0 - 31.0	16.0 - 49.5	28.4 - 40.0		
ground rope length (m)	10.0 - 54.0	10.0 - 37.4	20 - 38.4	24.0 - 54.0	32.4 - 46.0		
overall trawl net length (m)	11.5 - 120.0	11.5 - 49.5	16.0 - 48.0	25.6 - 50.6	35.5 - 120.0		

Table 1: Partial characteristic of otter board trawl net, trawler, and its accessories.

#### 3. Relationship on the Characteristics of otter trawl net trawler and their accessories

# **3.1.** Relationship between trawler size and other characteristics of trawler and otter board trawl net

3.1.1. Relationship between trawler size and engine power

The relationship between trawler size (gross tonnage: GT) and engine size (kilowatt: kW) was calculated by Pearson's correlation coefficient results in 0.88 at the confident 95%. The study on the influence of variable between trawler size (GT) as an independent variable and engine size (kW) as a dependent variable is calculated by Regression Analysis. The result found that the R-square value is 0.73, at confidential 95%. Calculation on the equation of the relationship between trawler size (GT) and engine size (kW) showing; y = 0.1935x+10.388, while X-axis is trawler size (GT) and the Y-axis is engine size (kW). (See Figure 1)

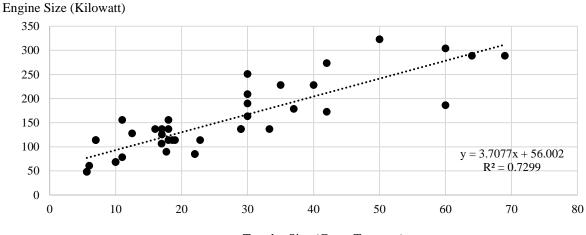
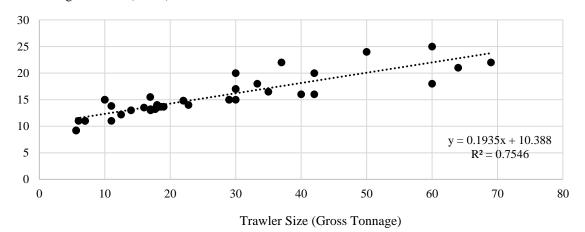




Figure 1: Relationship between trawler size (gross tonnage) and engine size (kilowatt)

3.1.2. Relationship between trawler size and trawler length overall

The relationship between trawler size (gross tonnage: GT) and trawler length overall (meters: m.) was calculated by Pearson's correlation coefficient results in 0.88 at the confident 95%. The study on the influence of variable between trawler size (GT) as an independent variable and trawler length overall (m.) as a dependent variable is calculated by Regression Analysis. The result found that the R-square value is 0.76 at confidential 95%. Calculation on the equation of the relationship between trawler size (GT) and trawler length overall (m.) showing y = 0.1935x+10.388 while X-axis is trawler size (GT) and the Y-axis is trawler length overall (m.). (See Figure 2)

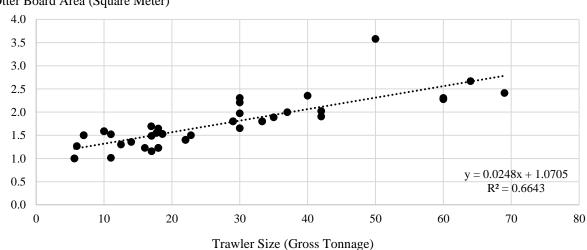


Trawler Length Overall (Meter)

Figure 2: Relationship between trawler size (gross tonnage) and trawler length overall (meters)

#### 3.1.3. Relationship between trawler size and otter board area

The relationship between trawler size (gross tonnage: GT) and otter board area (square meter:  $m^2$ ) was calculated by Pearson's correlation coefficient results in 0.84 at the confident 95%. The study on the influence of variable between trawler size (GT) as an independent variable and otter board area ( $m^2$ ) as a dependent variable is calculated by Regression Analysis. The result found that the R-square value is 0.66, at confidential 95%. Calculation on the equation of the relationship between trawler size (GT) and otter board area ( $m^2$ ) showing; y = 0.0248x + 1.0705 while X-axis is trawler size (GT) and the Y-axis is otter board area ( $m^2$ ). (See Figure 3)

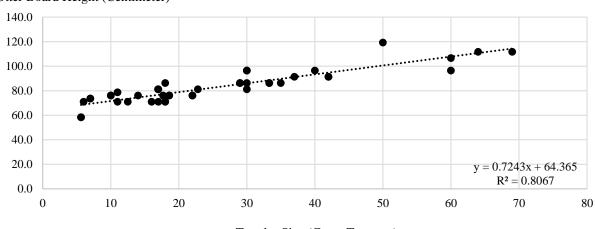


Otter Board Area (Square Meter)

Figure 3: Relationship between trawler size (gross tonnage) and otter board area (square meter)

3.1.4. Relationship between Trawler Size and otter board height

The relationship between trawler size (gross tonnage: GT) and otter board height (centimeter: cm.) was calculated by Pearson's correlation coefficient results in 0.83 at the confident 95%. The study on the influence of variable between trawler size (GT) as an independent variable and otter board height (cm.) as a dependent variable is calculated by Regression Analysis. The result found that the R-square value is 0.81, at confidential level 95%. Calculation on the equation of the relationship between trawler size (GT) and otter board height (cm.) showing; y = 0.7243x + 64.365 while X-axis is trawler size (GT) and the Y-axis is otter board height (cm.). (See Figure 4)



Otter Board Height (Centimeter)

Trawler Size (Gross Tonnage)

Figure 4: Relationship between trawler size (gross tonnage) and otter board height (meter)

#### 3.1.5. Relationship between Trawler Size and Head Rope Length

The relationship between trawler size (gross tonnage: GT) and head rope length (meter: m.) was calculated by Pearson's correlation coefficient results in 0.73 at the confident 95%. The study on the influence of variable between trawler size (GT) as an independent variable and head rope length (m.) as a dependent variable is calculated by Regression Analysis. The result found that the R-square value is 0.29, at confidential level 95%. Calculation on the equation of the relationship between trawler size (GT) and head rope length (m.) showing y = 0.2706x + 20.186 while X-axis is trawler size (GT) and the Y-axis is head rope length (m.) (See Figure 5)

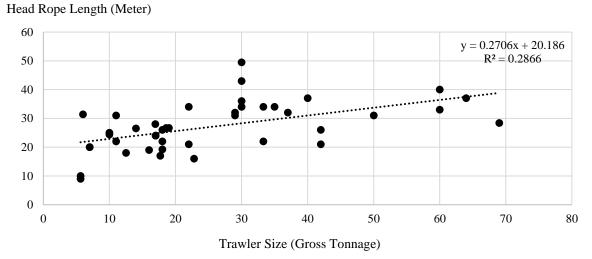
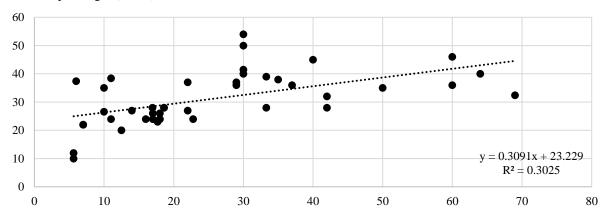


Figure 5: Relationship between trawler size (gross tonnage) and head rope length (meter)

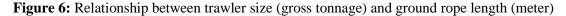
3.1.6. Relationship between Trawler Size and Ground Rope Length

The relationship between trawler size (gross tonnage: GT) and ground rope length (meter: m) was calculated by Pearson's correlation coefficient results in 0.73 at the confident 95%. The study on the influence of variable between trawler size (GT) as an independent variable and head rope length (m.) as a dependent variable is calculated by Regression Analysis. The result found that the R-square value is 0.30, at confidential level 95%. Calculation on the equation of the relationship between trawler size (GT) and head rope length (m.) showing; y = 0.3091x + 23.229 while X-axis is trawler size (GT) and the Y-axis is head rope length (meter). (See **Figure 6**)



Ground Rope Length (Meter)

Trawler Size (Gross Tonnage)



# **3.2.** Relationship between Engine Power and other characteristic of trawler and otter board trawl net

#### 3.2.1. Relationship between Engine Power and Trawler Length Overall

The relationship between engine power (kilowatt: kW) and trawler length overall (meter: m.) was calculated by Pearson's correlation coefficient results in 0.87 at the confident 95%. The study on the influence of variable between engine power (kW) as an independent variable and trawler length overall (m) as a dependent variable is calculated by Regression Analysis. The result found that the R-square value = 0.64 at confidential 95%. Calculation on the equation of the relationship between engine power (kW) and trawler length overall (m.) showing y = 0.033x + 10.267 while X-axis is engine power (kW) and the Y-axis is trawler length overall (m.). (See **Figure 7**)

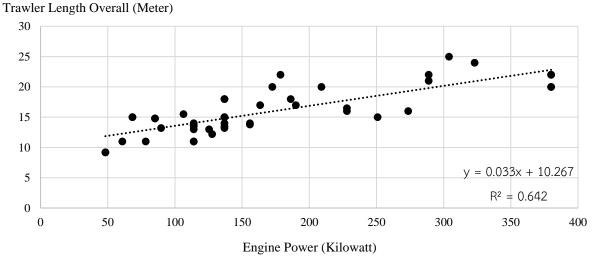
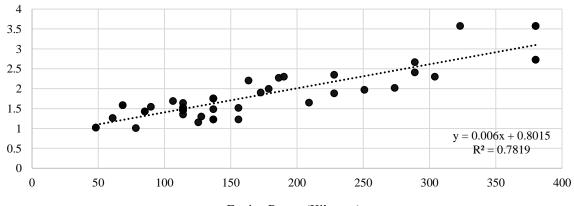


Figure 7: Relationship between trawler size (gross tonnage) and ground rope length (meter)

#### 3.2.2. Relationship between Engine Power and Otter Board Area

The Relationship between engine power (kilowatt: kW) and otter board area (square meters: m<sup>2</sup>) was calculated by Pearson's correlation coefficient results in 0.94 at the confident 95%. The study on the influence of variable between engine power (kW) as an independent variable and otter board area (m<sup>2</sup>) as a dependent variable is calculated by Regression Analysis. The result found that the R-square value = 0.78 at confidential 95%. Calculation on the equation of the relationship between engine power (kW) and otter board area (square meters) showing y = 0.006x + 0.8015 while X-axis is Engine Power (kW) and the Y-axis is Otter Board Area (m<sup>2</sup>). (See **Figure 8**)



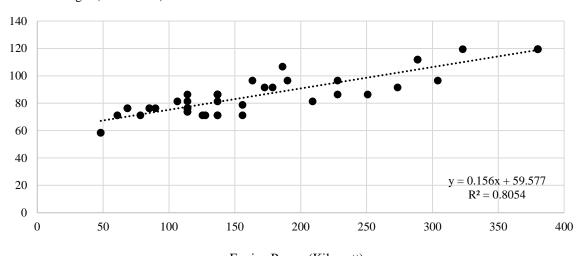
Otter Board Area (Square meter)

Engine Power (Kilowatt)

Figure 8: Relationship between engine power (kilowatt) and otter board area (square meter)

#### 3.2.3. Relationship between Engine Power and Otter Board Height

The relationship between engine power (kilowatt: kW) and otter board height (centimeter: cm.) was calculated by Pearson's correlation coefficient results in 0.89 at the confident 95%. The study on the influence of variable between engine power (kW) as an independent variable, and otter board height (cm.) as a dependent variable is calculated by Regression Analysis. Result found that the R-square value = 0.80 at confidential 95%. Calculation on the equation of the relationship between engine power (kW) and otter board height (cm.) showing y = 0.156x + 59.577 while X-axis is engine power (kW) and the Y-axis is otter board height (cm.). (See **Figure 9**)



Otter Board Height (Centimeter)

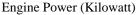
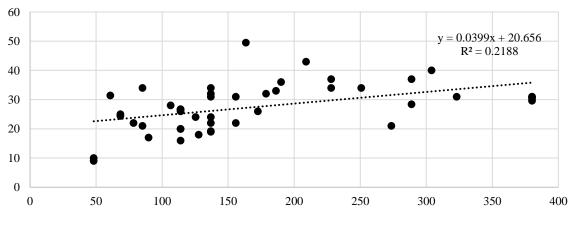


Figure 9: Relationship between engine power (kilowatt) and otter board height (centimeters)

#### 3.2.4. Relationship between Engine Power and Head Rope Length

The relationship between engine power (kilowatt: kW) and head rope length (meter: m.) was calculated by Pearson's correlation coefficient results in 0.76 at the confident 95%. The study on the influence of variable between engine power (kW) as an independent variable, and head rope length (m.) as a dependent variable is calculated by Regression Analysis. The result found that the R-square value = 0.22, at confidential level 95%. Calculation on the equation of relationship between engine power (kW) and head rope length (m.) showing; y = 0.0399x + 20.656 while X-axis is engine power (kW) and the Y-axis is head rope length (m.). (See Figure 10)



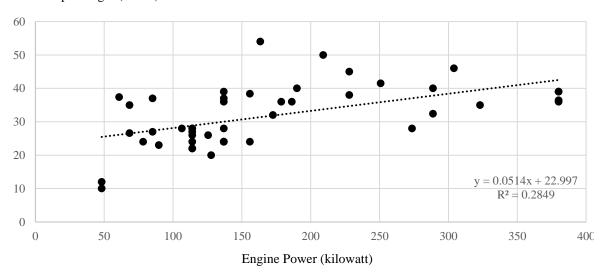
Head Rope Length (Meter)



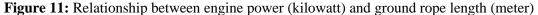
Figure 10: Relationship between engine power (kilowatt) and head rope length (meter)

#### 3.2.5. Relationship between Engine Power (Kilowatt) and Ground Rope Length (Meter)

The relationship between engine power (Kilowatt: kW) and ground rope length (Meter: m.) was calculated by Pearson's correlation coefficient results in 0.78 at the confident 95%. The study on the influence of variable between engine power (kW) as an independent variable and ground rope length (m.) as a dependent variable is calculated by Regression Analysis. The result found that the R-square value = 0.28, at confidential level 95%. Calculation on the equation of relationship between engine power (kW) and ground rope length (m.) showing; y = 0.0514x + 22.997while X-axis is engine power (kW) and the Y-axis is ground rope length (m.). (See Figure 11)



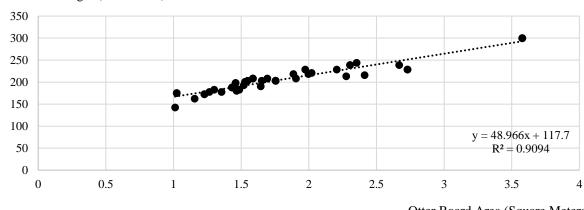
Ground Rope Length (Meter)



#### 3.3. Relationship between Otter Board Area and Other Characteristic of Trawler and Otter **Board Trawl Net**

3.3.1. Relationship between Otter Board Area and Otter Board Length

The relationship between otter board area (square meter:  $m^2$ ) and otter board length (centimeter: cm.) was calculated by Pearson's correlation coefficient results in 0.96 at the confident 95%. The study on the influence of variable between otter board area  $(m^2)$  as ian ndependent variable and otter board length (cm.) as a dependent variable is calculated by Regression Analysis. The result found that the R-square value = 0.91 at confidential 95%. Calculation on the equation of the relationship between otter board area (m<sup>2</sup>) and otter board length (cm.) showing y = 48.966x + 117.7while X-axis is otter board area  $(m^2)$  and the Y-axis is otter board length (cm.). (See Figure 12)



Otter Board Length (Centimeter)

Figure 12: Relationship between otter board area (square meters) and otter board length (meter)

Otter Board Area (Square Meters)

#### 3.3.2. Relationship between Otter Board Area and Head Rope Length

The relationship between otter board area (Square Meters:  $m^2$ ) and head rope length (m.) was calculated by Pearson's correlation coefficient results in 0.87 at the confident 95%. The study on the influence of variable between otter board area ( $m^2$ ) as an independent variable and head rope length (m.) as a dependent variable is calculated by Regression Analysis. The result found that the R-square value = 0.27 at confidential 95%. Calculation on the equation of the relationship between otter board area ( $m^2$ ) and head rope length (m.) showing y = 6.4956x + 15.56 while X-axis is otter board area ( $m^2$ ) and the Y-axis is head rope length (m.). (See Figure 13)

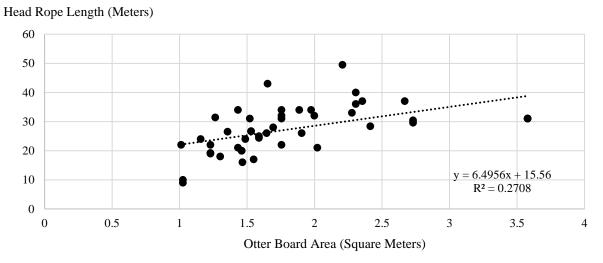
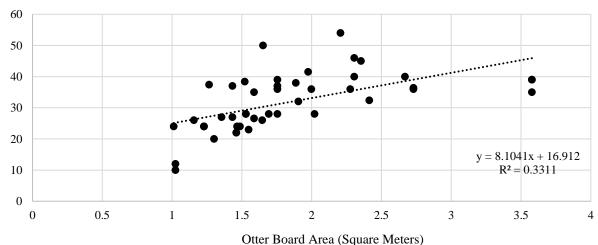


Figure 13: Relationship between Otter Board Area (square meters) and Head Rope Length (meter)

#### 3.3.3. Relationship between Otter Board Area and Ground Rope Length

The relationship between otter board area (square meters:  $m^2$ ) and ground rope length (meters: m.) was calculated by Pearson's correlation coefficient results in 0.96 at the confident 95%. The study on the influence of variable between otter board area ( $m^2$ ) as an independent variable and ground rope length (m.) as a dependent variable is calculated by Regression Analysis. The result found that the R-square value = 0.33 at confidential 95%. Calculation on the equation of the relationship between otter board area ( $m^2$ ) and ground rope length (m.) showing y = 8.1041x + 16.912 while X-axis is otter board area ( $m^2$ ) and the Y-axis is ground rope length (m.). (See Figure 14)



Ground Rope Length (Meters)

Figure 14: Relationship between otter board area (square meters) and ground rope length (meters)

#### 3.4. Relationship between Otter Board Height and Other Characteristic Trawl Net

#### 3.4.1. Relationship between otter board height and otter board length

The relationship between otter board height (centimeters: cm.) and otter board length (centimeter: cm.) was calculated by Pearson's correlation coefficient results in 0.99 at the confident 95%. The study on the influence of variable between otter board height (cm.) as an independent variable and otter board length (cm.) as a dependent variable is calculated by Regression Analysis. The result found that the R-square value = 0.69 at confidential 95%. Calculation on the equation of the relationship between otter board height (centimeters) and otter board length (cm.) showing y = 1.6799x + 62.618 while X- axis is Otter Board Height (cm.), and the Y-axis is Otter Board Length (cm.). (See Figure 15)

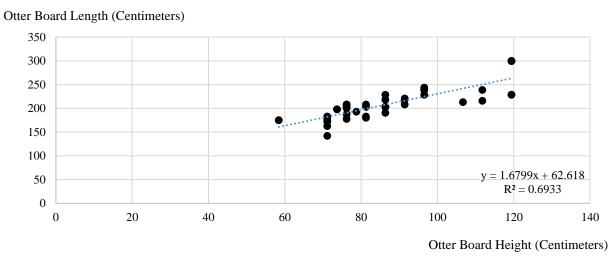
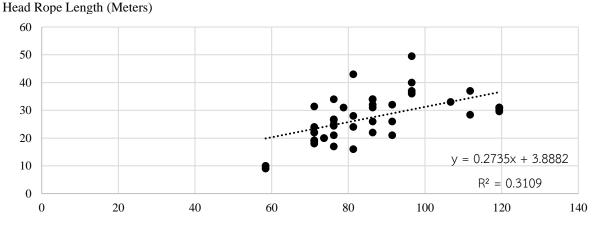


Figure 15: Relationship between otter board height (centimeters) and otter board length (centimeters)

#### 3.4.2. Relationship between otter board height and head rope length

The relationship between otter board height (centimeters: cm.) and head rope length (meters: m.) was calculated by Pearson's correlation coefficient results in 0.93 at the confident 95%. The study on the influence of variable between otter board height (cm.) as an independent variable and head rope length (m.) as a dependent variable is calculated by Regression Analysis. The fresult found that the R-square value is 0.31 at confidential 95%. Calculation on the equation of the relationship between otter board height (cm.) and head rope length (m.) showing y = 0.2735x + 3.8882 while X- axis is otter board height (cm.), and the Y-axis is head rope length (m.). (See **Figure 16**)



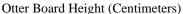


Figure 16: Relationship between otter board height (centimeters) and head rope length (meters)

#### 3.4.3. Relationship between otter board height and ground rope length

The relationship between otter board height (centimeters: cm.) and ground rope length (meters: m.) was calculated by Pearson's correlation coefficient results 0.94 at the confident 95%. The study on the influence of variable between otter board height (cm.) as independent variable and ground rope length (m.) as dependent variable is calculated by Regression Analysis. The result found that the R-square value = 0.36 at confidential 95%. Calculation on the equation of the relationship between otter board height (cm.) and ground rope length (m.) showing y = 0.3317x + 3.1634 while X-axis is otter board height (cm.), and the Y-axis is ground rope length (m.). (See Figure 17)

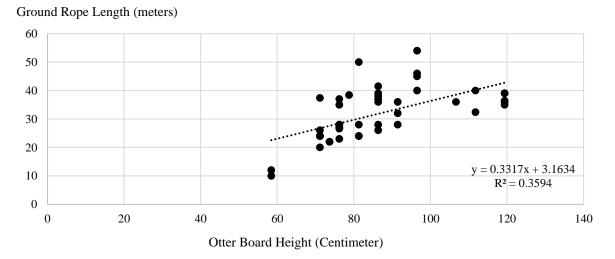


Figure 17: Relationship between otter board height (centimeters) and ground rope length (meters)

#### 3.5. Relationship between Head Rope Length and Ground Rope Length

3.5.1. Relationship between Head Rope Length (meters) and Ground Rope Length (meters)

The relationship between head rope length (meter: m) and ground rope length (meter: m) was calculated by Pearson's correlation coefficient results in 0.99 at the confident 95%. The study on the influence of variable between head rope length (m.) as an independent variable and ground rope length (m.) as a dependent variable is calculated by Regression Analysis. The result found that the R-square value is 0.92 at confidential 95%. Calculation on the equation of the relationship between head rope length (m) and ground rope length (m) shows y = 1.0856x + 1.9496 while X-axis is otter board height (m.) and the Y-axis is otter board length (m.). (See Figure 18)

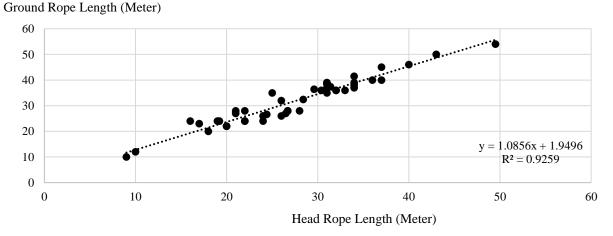


Figure 18: Relationship between Head rope length (meters) and Ground rope length (meters)

#### **Summary**

1. The Correlation coefficient between the size of a trawler with trawler length, engine power, area of otter board, the height of otter board, head rope, and ground rope, is high level.

2. The Correlation coefficient between engine power with trawler length, area of otter board, the height of otter board, head rope, and ground rope, is high level. The Correlation coefficient between engine powers with the area of otter board is very high level.

3. The Correlation coefficient between areas of the otter board with head rope is high level. The Correlation coefficient between the area of otter board, and length of otter board and ground rope, is very high level.

4. The Correlation coefficient between the height of the otter board with a length of otter board, head rope, and ground rope, is very high level.

5. The Correlation coefficient between a head rope and ground rope is found at a very high level.

**Table 2:** Summary of the correlation of partial characteristic of otter board trawl net, trawler, and its accessories.

Characteristics of Otter	Characteristics of Otter Trawl Net and Their Fishing Boats						
Independent variable	Dependent variable						
Gross Tonnage (GT)	Length Overall (m)	High					
	Engine Power (kW)	High					
	Area of Otter board (m <sup>2</sup> )	High					
	Height of Otter Board (m)	High					
	Head Rope (m)	High					
	Ground Rope (m)	High					
Engine Power (kW)	Length Overall (m)	High					
	Area of Otter board (m <sup>2</sup> )	Very High					
	Height of Otter Board (cm)	High					
	Head Rope (m)	High					
	Ground Rope (m)	High					
Area of Otter board (m <sup>2</sup> )	Length of Otter Board (cm)	Very High					
	Head Rope (m)	Very High					
	Ground Rope (m)	Very High					
Head Rope (m)	Ground Rope (m)	Very High					

#### Recommendations

1. The result of the relationship of the characteristics of trawl net, otter board, and trawlers can be a reference to standardize otter board, trawl net, and the trawler used in Thailand.

2. This study will not include semi-pelagic trawl net (High opening trawl net design) and bottom pair trawls so that the further collected and study on its characteristics.

3. The result of the relationship of the characteristics of trawl net, otter board, and trawlers is possible as a reference of the standardization of otter board, trawl net, and trawler used in Cambodia, Myanmar, and Viet Nam because the technology of Thai trawler, trawl net, and their accessories was transferred to Cambodia and Myanmar.

4. The knowledge could be used in fisheries patrolling operations. Example case, small trawlers that install small otter boards but use trawler net with long ground rope and head rope. This is possible to operate by pair trawling rather that single otter trawl.

5. Information on the trawler, a size larger than 150 GT and pair trawl should be further collected and study on its relationship.

6. The data of the ground gear of trawl net should be further collected for studying impacts of trawling to the bottom ecosystem as well as improve low impact ground gear in the future.

#### Acknowledgement

Authors would like to express sincere appreciation to trawl fishers and trawl net tailors for their generous supporting and providing information on trawl structure and designs. We would like to thank the Marine Fisheries Research and Development Division, Department of Fisheries, Thailand for allowing the REBYC-II CTI Project and Southeast Asian Fisheries Development Center, Training Department to jointly survey on the structure and design of trawl of Thailand as well as for the support and coordination with local agencies to facilitate the survey. Furthermore, we extend warm thanks to the provincial fisheries officers of the Marine Fisheries Research and Development Center, both the Gulf of Thailand and the Andaman Sea for providing basic information and coordinate with the trawl fishermen and trawl net tailors on the appointments for the data collection. Also, authors would like to extend sincere appreciation to Mr. Supapong Pattarapongpan, researcher of Research and Development Division, SEAFDEC/TD, for his technical support on the calculation of the relationship of the characteristics of otter trawl net, trawler, and their accessories. Moreover, authors would like to thanks the Global Environmental Facility (GEF) and the Food and Agriculture Organization of the United Nations (FAO) on their budget support for the trawl survey. Finally, our sincere thanks to Dr. Kom Silapajarn, the Secretary-General and the Training Department Chief of the Southeast Asian Fisheries Development Center for his supporting trawl survey and the study on the relationship of the characteristics of trawl net, otter board, and trawler of Thailand.

#### References

- Bundit Chokesanguan. 1985. Basic knowledge of trawl and trawling (TD/LN/58). Training Department, Southeast Asian Fisheries Development Center (SEAFDEC/TD), Thailand.
- FAO.1990. Fisherman's Workbook, Fishing News Books. Oxford, England.180 pp
- Nomura Masatsune and Tomeyoshi Yamazaki. 1977. Fishing Techniques. Japan International Cooperative Agency. Tokyo. Japan. 206 pp.
- SEAFDEC/TD. 1988. Fishing Technology Outline (TD/RES/45). Southeast Asian Fisheries Development Center, Training Department, Samutprakarn, Thailand. 293 pp.
- Southeast Asian Fisheries Development Center. 2004. Fishing Gear and Method in Southeast Asia I: Thailand 2<sup>nd</sup> edition (TD/RES/9). Training Department, Southeast Asian Fisheries Development Center. Samutprakarn. Thailand.
- Southeast Asian Fisheries Development Center. 2017. Report on the Preliminary Survey of Bottom Trawl Net of Thailand (in Thai) (TD/RP/193). Training Department, Southeast Asian Fisheries Development Center. Samutprakarn. Thailand. 22 pp.

Annex

# Annex 1: Trawl net log sheet

Name of Vessel									
Size of Trawler (Gross tonnage) S M				L	XL				
Length Overall (	Length Overall (m)								
Engine power (kW/HP)									
Reduction gear									
Propeller Size (in	nch)								
Otter board (OB)	) Size (cm)								
Type of OB		OBT with boom	(	OBT without l	Boom				
Towing warp		Type or rope/wir	e l	Length (m)					
Sweep line		No Yes	]	Length (m)					
Net Pendant Upp	per	Type or rope/wire		Length (m)					
Net Pendant Low	ver	Type or rope/wire		Length (m)					
Type of net		Shrimp net	]	Fish net		Hybrid	Target Catch		
Head Rope		Type or rope/wire	e l	Length (m)					
Ground Rope		Type or rope/wire	e l	Length (m)					
Ground Gear		Туре		SizeTotal weight (kg)			;)		
Float		Туре		Size	Number				
Total Length (Str	retch mesh) of Net	body (m)							
Upper Wing		Net material	]	Mesh size (mm) Length (m			Length (m)		
Lower Wing Net material		]	Mesh size (mm)			Length (m)			
Height of the end of wing part (m.)									
Triangle net     Net material     Mesh size (mm)     Length (m)									
Square PartNet materialMesh size (mm)		, ,	Total Length (Stretch mesh) (m)			Net Circumference (m)			
Baiting/Belly Net material		Mesh size (mm)		Total Length (Stretch mesh) (m)			Net Circumference (m)		
Cod-end part Net material		Mesh size (mm)	,	Total Length (Stretch mesh) (m)		(m)	Net Circumference (m)		

Trawler	LOA	Engine Power	Dimensi	on of OB	Ratio between	Area of OB	Length	(m) of	Ratio between	Overall
Size (GT)	(m)	(kW)	Height	Length	Length and	(m <sup>2</sup> )	Head	Ground	Ground rope	Net Length
			(m)	(m)	Height of OB		rope	rope	and Head rope	(m)
6	11	60	0.7	1.8	2.50	1.3	31.4	37.4	1.19	41.9
6	9	47	0.6	1.8	3.00	1.0	9.0	10.0	1.11	11.5
6	9	47	0.6	1.8	3.00	1.0	10.0	12.0	1.20	16.3
7	11	112	0.7	2.0	2.79	1.4	20.0	22.0	1.10	27.3
7	11	112	0.7	2.0	2.79	1.4	20.0	22.0	1.10	24.5
10	15	67	0.8	2.1	2.73	1.6	24.4	26.6	1.09	45.8
10	15	67	0.8	2.1	2.73	1.6	25.0	35.0	1.40	34.5
11	14	153	0.8	1.9	2.45	1.5	31.0	38.4	1.24	39.5
11	11	77	0.7	1.4	2.00	1.0	22.0	24.0	1.09	23.3
13	12	125	0.7	1.8	2.57	1.3	18.0	20.0	1.11	31.3
14	13	112	0.8	1.8	2.33	1.4	26.5	27.0	1.02	28.2
16	14	134	0.7	1.7	2.43	1.2	19.0	24.0	1.26	31.7
17	13	123	0.7	1.6	2.29	1.2	24.0	26.0	1.08	24.3
17	13	134	0.8	1.8	2.25	1.5	24.0	24.0	1.00	29.0
17	16	104	0.8	2.1	2.56	1.7	28.0	28.0	1.00	25.8
18	13	88	0.8	2.0	2.67	1.5	17.0	23.0	1.35	16.0
18	14	134	0.7	1.7	2.43	1.2	19.2	24.0	1.25	28.5
18	14	153	0.7	1.7	2.43	1.2	22.0	24.0	1.09	22.0
19	14	112	0.8	2.0	2.63	1.5	26.7	28.0	1.05	25.7
19	14	112	0.8	2.0	2.63	1.5	26.7	28.0	1.05	32.6
22	15	84	0.8	1.9	2.47	1.4	21.0	27.0	1.29	29.8
22	15	84	0.8	1.9	2.47	1.4	34.0	37.0	1.09	41.0
23	14	112	0.8	1.8	2.22	1.5	16.0	24.0	1.50	35.5
28	15	224	0.9	2.1	2.28	1.9	25.0	31.0	1.24	38.7
29	15	134	0.9	2.0	2.35	1.8	32.0	36.0	1.13	28.8
29	15	134	0.9	2.0	2.35	1.8	31.0	37.0	1.19	28.2
30	20	205	0.8	2.0	2.50	1.7	43.0	50.0	1.16	50.6
30	15	246	0.9	2.3	2.65	2.0	34.0	41.5	1.22	34.3

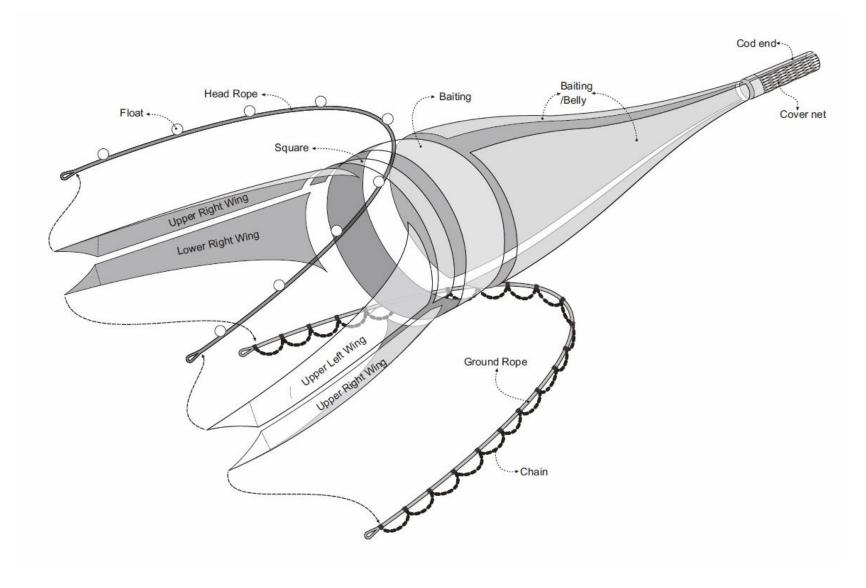
Annex 2: Data to calculate the relationship on the characteristics of trawl net, otter board, and trawler

Trawler	LOA	Engine Power	Dimensi	on of OB	Ratio between	Area of OB	Length	(m) of	Ratio between	Overall
Size (GT)	(m)	(kW)	Height	Length	Length and	(m <sup>2</sup> )	Head	Ground	Ground rope	Net length
			(m)	(m)	Height of OB		rope	rope	and Head rope	(m)
30	17	187	1.0	2.4	2.47	2.3	36.0	40.0	1.11	40.1
30	17	160	1.0	2.3	2.37	2.2	49.5	54.0	1.09	47.0
33	18	134	0.9	2.0	2.35	1.8	22.0	28.0	1.27	25.6
33	18	134	0.9	2.0	2.35	1.8	34.0	39.0	1.15	40.5
35	17	224	0.9	2.2	2.53	1.9	34.0	38.0	1.12	37.7
37	22	175	0.9	2.2	2.39	2.0	32.0	36.0	1.13	41.3
40	16	224	1.0	2.4	2.53	2.4	37.0	45.0	1.22	40.0
42	16	269	0.9	2.2	2.42	2.0	21.0	28.0	1.33	33.5
42	20	169	0.9	2.1	2.28	1.9	26.0	32.0	1.23	46.4
50	24	317	1.2	3.0	2.51	3.6	31.0	35.0	1.13	49.5
60	18	183	1.1	2.1	2.00	2.3	33.0	36.0	1.09	35.5
60	25	298	1.0	2.4	2.47	2.3	40.0	46.0	1.15	45.4
64	21	283	1.1	2.4	2.14	2.7	37.0	40.0	1.08	49.8
69	22	283	1.1	2.2	1.93	2.4	28.4	32.4	1.14	120.0
135	20	373	1.2	3.0	2.51	3.6	31.0	39.0	1.26	59.8
135	20	373	1.2	3.0	2.51	3.6	31.0	39.0	1.26	45.1
141	22	373	1.2	2.3	1.91	2.7	29.6	36.4	1.23	56.0
141	22	373	1.2	2.3	1.91	2.7	30.4	36.0	1.18	46.9

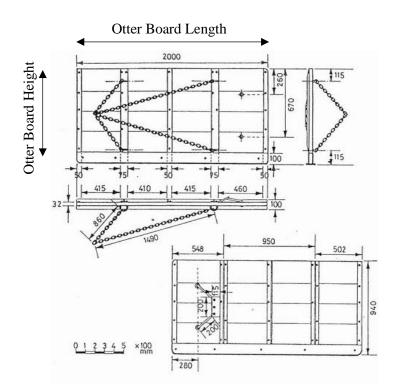
### Remark:

GT: Gross tonnage LOA: Length Overall kW: Kilowatt OB: Otter board

Annex 3: Trawl net composition (Figured by Narong Ruangsivakul)



#### Annex 4: Otter Board (Source: SEAFDEC, 2004)



Annex 5: Length Overall (Source: SEAFDEC/TD, 1988)

- 1. Length Overall (LOA): Horizontal distance between forefront of ships bow and rear end of the ship's stern
- 2. Length between perpendiculars (LPP): Horizontal distance between fore perpendicular and after perpendicular. There are 2 definitions used in LPP, i.e.

F.P. Perpendicular at forefront of the stem at the level of load water line

A.P. Perpendicular at rear-end of the stem frame at the level of load water line

